Product catalogue



Measuring. Testing. Automation.



Intelligent Measurement Technology

We at Delphin supply our global customers with intelligent, universal data acquisition hardware and intuitive measurement software. This enables our customers to reliably and efficiently carry out their measurement and monitoring requirements.

Contents

Company	Page	4
Product overview	Page	6
Hardware		
Expert Key	Page	8
LogMessage	Page	12
ProfiMessage / ProfiLab	Page	16
ProfiMessage for vibration measurement technology	Page	22
Software		
ProfiSignal	Page	24
ProfiSignal Go	Page	26
ProfiSignal Basic	Page	28
ProfiSignal Klicks	Page	30
ProfiSignal Module (Interfaces / Runtime / Viewer / Options)	Page	32
ProfiSignal Option (Vibro / AlarmManagement)	Page	34
Complete systems		
Mobile case / 19"-measurement device (64-channel thermocouple measurement device / universal testing device)	Page	36
Industry solutions	Page	38
Services		
Project / Application development / Cabinet construction	Page	40
Calibration / Training / Installation / Service	Page	42
Technical specifications		
Expert Key	Page	44
LogMessage	Page	45
ProfiMessage	Page	46
ProfiSignal	Page	47

Delphin ... even more solutions

Delphin Technology AG

Delphin Technology AG was founded in 1980 by the engineer Peter Renner. Since then the company has been involved in the development, production and marketing of innovative, high quality hardware and software for industrial measurement and testing technology.

Areas of application include data acquisition and analysis, quality assurance, test stand automation, vibration measurement, remote monitoring and mobile measurement data acquisition as well as laboratory data acquisition and automation.

Delphin products are being used across many different industries. Our customer base includes companies involved in process engineering, mechanical engineering, the chemical and pharmaceutical industries and power engineering.

Continuity

Our customers benefit from our technical expertise as well as over 30 years of tried and tested experience we have gained in development within the field of industrial measurement technology. It is important to us to work closely with customers to know their needs and requirements. This is evident from our modular range of products as well as in the long term relationships we establish with our customers.

Many medium sized companies, world renowned industrial corporations, research companies, institutions and universities have put their trust in us and benefit from our many years of experience.



Quality

Our top priorities are the continuous development of our products and maintaining the highest standards of quality. Delphin Technology AG is certified according to ISO 9001:2008. This guarantees our products meet highest quality assurance requirements and will provide reliable service within your applications. Delphin guarantees products "Made in Germany".



ProfiMessage

LogMessage

Expert Key 200M

Expert Key





Delphin's mission is to optimize production and processing procedures through continuous technological development. Delphin has at its disposal huge resources of expertise and innovation. Delphin is a specialist in the field of industrial measurement technology and supplies innovative hardware and software from one source. Our many years of experience gives us a solid base in product and application expertise. Our innovations have been patented worldwide.



Message Series

Expert Key 200P

Expert Key 100C

Expert Key 200L

ProfiSignal Klicks

Flexibility

Flexibility and simple structures are further elements within our company philosophy.

This means we meet the needs of our customers and provide standard solutions as well as custom-made systems. On request we produce mobile measurement cases, control cabinets and complete test stands or program a specific application software according to your personal requirements using ProfiSignal software.

Customer services

A range of services complete the Delphin product portfolio. Our services include project planning, system installation, calibration, hotline services and training. System installation and training is carried out by a specialist team of experienced engineers.

Our service packages guarantee customer support from the outset, either by hotline or on-site support when necessary.

Delphin – Product overview





Data logger




LogMessage

- stand alone
- decentralized

Modular measurement technology & automation




Vibration measurement



Data acquisition and analysis

ProfiSignal Go

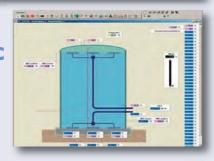
- easy to use
- intuitive



Operating and monitoring

ProfiSignal Basic

- universal
- reliable



Automation

ProfiSignal Klicks

- versatile
- flexible



Compact measurement system

- customizable



Expert Key – PC-supported measurement

Complete measurement data acquisition system

Expert Key devices acquire and monitor measurement data and automate experiment and test stand installations. The devices are supplied as complete systems with ProfiSignal Go — professional software for the online or offline monitoring and analysis of measurement data.

Expert Key is available in four models: for laboratory (L), industry (C), testing (P) and mobile applications (M). Expert Key is therefore a universal and quick to deploy data acquisition system for permanent or mobile systems.

Expert Key is a compact device with a wide range of analog and digital inputs / outputs and plug-in terminals. Expert Key has two alternativ interfaces: USB and LAN. These enable measurement data to be acquired locally at a PC or, for example, transmitted from a test stand via a company LAN. Expert key enables fast system set-up and mobile measurement with a laptop and the ProfiSignal Go software. Expert Key is also suitable for permanent installations using cabinet systems.



Product features

- Complete hardware and software package
- Very cost effective
- Communicates via USB or LAN
- Universal inputs and outputs
- Scalable, even for large applications
- Synchronizing of multiple devices

- Includes full ProfiSignal Go software
- Ease of operation
- Drivers for LabVIEW™, Diadem™, Modbus, OPC, DASYLab™ etc.
- "Made in Germany" quality

technology

Flexible

Expert Key devices are available with a range of channel numbers. Type 100 is equipped with a wide range of analog and digital inputs and outputs and is therefore highly suited for use within test engineering.

Type 200 has 28 universal inputs and is highly suited for analog data acquisition.



Technical specifications are available on page 44.

	Expert Key			
Туре	100	200		
Analog inputs (mV, mA, TE, RTD)	14	28		
Analog outputs (mA, V)	2	2		
Digital inputs	8	1		
with counter function	8	1		
Digital outputs	4	1		
with PWM function	4	1		
Switchable digital inputs / outputs	4	_		

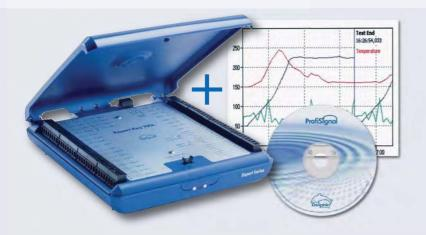
Expert Key models

Universal connectivity

Differential inputs are used exclusively as input signals. These can be configured individually as mA, mV or V signals and as RTDs or thermocouples. Any sensor can be attached to the terminals which are able to accommodate lines of up to 2,5 mm² in diameter. Integrated signal conditioning enables mA, V measurement data to be converted into the required unit of measurement, e.g., bar, N, %rh etc. In contrast to many low-cost products, Expert Key devices are equipped with full potential isolation.

Analog input sampling rates achieve 100,000 measurement values per second. Analog output signals can be output to V or mA switchable outputs.

Digital inputs (with counter functions of up to 1 MHz) and digital outputs (with PWM function) with switch capacities of up to 30 W are standard in the 100 version.



Complete system including software

Channels are easy to configure using the powerful ProfiSignal Go software included in the Expert Key delivery. ProfiSignal Go has the following drivers to enable integration into the user's existing software systems: LabVIEW™, DASYLab™, OPC-Server, Modbus TCP driver for deployment in industrial environments, as well as the OCX driver and .NET programming interfaces.

Expert Key – Models

Expert Key L – for laboratories and service

The Expert Key 100L and 200L have a tabletop design. A pop-up lid gives a clear overview of connections. Sensors and actuators are connected via plugs located on the sides. Because of the L model's universal capabilities, it is particularly suited to laboratory, experiment, test and service applications. Brackets for wall-mounting are included in the delivery as well as a power supply adapter.

Expert Key 100L Expert Key 200L



The Expert Key 100P and 200P have a console-type design. These models are intended for use in testing and laboratory environments. Signals are connected via 4 mm safety lab plugs. Measurement data from sensors can be transmitted to a PC via USB or LAN interfaces. RTD sensors, voltage and current signals are directly connected to any of the analog inputs. ProfiSignal software enables users to generate systems for data acquisition that comply to FDA 21 CFR Part 11.

Expert Key 100P Expert Key 200P



Expert Key C – for cabinet installation

The Expert Key 100C and 200C are identical to the L models apart from the housings. The housing design enables the devices to be used in cabinets or 19" rack systems.

Expert Key can also be supplied without an housing to enable OEM systems.

Expert Key 100C Expert Key 200C



Expert Key M-Mobile measurement

The Expert Key 100M and 200M are mobile data acquisition systems comprising an Expert Key L device and a tablet PC. The package includes the ProfiSignal Go software.

Mobile cases can be supplied as standard or custom made systems for individual requirements. PCs are available in tablet or notebook formats.





LogMessage – A data logger for pro

Extensive functions

LogMessage data loggers are universal. Whatever the application — for slow or for high-speed acquisition — Delphin has a LogMessage version for any user requirements. Delivery includes the ProfiSignal Go software to enable professional evaluation of online and offline data. LogMessage devices function intuitively making it easy to configure inputs, to save data, and to display data as trends.

LogMessage devices are designed for permanent operation and can be depended on to perform reliably over the long term. When data security and reliability are top priorities, users choose the "Made in Germany" logger.

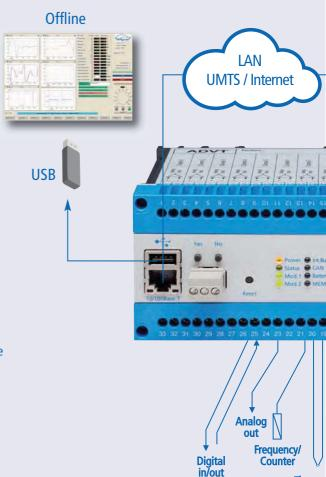
A range of interfaces

- LAN interface
 - Device configuration and online data transfer to PC
 - Link to UMTS-routers
 - Log memory read-out
 - Modbus TCP for data transfer using PLC
- USB interface
 - Log memory read out
- Serial interfaces
 - 4 x RS232/485
 - Customer-specific protocols (ASCII)

Universal sensor connection

LogMessage devices are precision instruments that can be switched via software to function with any type of sensor.

- Universal use of analog inputs for mA-, mV-signals, RTDs, or any thermocouple
- Signal rate of 0.1 Hz to 10 kHz
- Digital inputs suitable for up to 90 VDC
- Frequency inputs up to 35 kHz



Thermo

Galvanic isolation included

LogMessage devices are fully protected against earth loops enabling measurements from non-isolated sources.

- All analog inputs can function as differential inputs
- Isolation voltage between analog inputs: 110 VDC to a maximum of 650 VDC
- Galvanic isolation between power supply and each interface
- No earth loop problems

fessionals

Applications

- Secure data acquisition with stand alone capability
- PC-independent measurement and testing
- Acquisition via universal inputs
- Product testing, laboratory, R&D
- Mobile data acquisition

- Fault diagnostics at machine/plant
- Status and event logging
- Energy efficiency measurements
- GPS data logging and remote monitoring
- Temperature data acquisition



Secure data storage

The LogMessage's data storage capability enables it to function without PC or network support.

- 3.5 GB of memory for 250 million data records
- Each measurement data record is recorded with a time-stamp (date and time – at microsecond precision)
- Measurement data can be assigned to groups and used as triggers
- No data loss in the event of power failure
- Alarm management with pre and post alarm data

Comprehensive signal processing

Software channels, configurable according to requirements, can be used for online calculation, monitoring, and many other functions. This enables data to be generated that is immediately usable.

- Online calculations performed on measurement data (e.g. temperature differentials)
- Integration functions (e.g. flows to volumes)
- Limit value monitoring with alarm functions (switching digital outputs)
- Counter function and operational data acquisition

Resolutions for demanding requirements

LogMessage devices are suitable for both slow- and high-speed measurements. Time resolution for analog measurement data is at 100-µs precision levels; digital resolution at millisecond precision. The devices are equipped for precision measurement with 24-Bit ADCs.

LogMessage – Versions

Versions

LogMessage devices are available in nine different versions. The versions differ in the number of inputs and outputs. All versions are identical in respect of interface options, internal functions, galvanic isolation and data logger memory.

LogMessage 1000 – the entry-level model with 15 analog inputs

The LogMessage 1000 is equipped with 15 analog inputs and a sampling rate of up to 600 measurements per second. The inputs can be used for the data acquisition of mV, mA signals or any type of thermocouple. All inputs have differential and galvanic isolation.

LogMessage 2000 – measurement data acquisition and automation

The LogMessage 2000 is equipped with 10 universal analog inputs, one analog output, 12 digital inputs (11 counters), and 17 digital outputs. The device has a range of internal monitoring and control functions to enable it to be used as a measurement data acquisition device as well as an independently operating system for control, automation or monitoring tasks.

LogMessage 3000 – fault diagnostics made easy

The LogMessage 3000 is equipped with 15 analog inputs (600 Hz sampling rate) and 24 synchronous digital inputs (with a time resolution of 1 msec). The device is particularly suited to fault analysis as well as to processing digital and analog events.

LogMessage 4000 – the monitoring device

The LogMessage 4000 is ideal for monitoring requirements. Any number of alarm and logic channels can be configured to the 8 analog inputs. Any of the 5 digital outputs can be switched irrespective of the current alarm situation.

LogMessage 5000 – galvanic isolation voltage of up to 650 VDC

The LogMessage 5000 is equipped with 16 universal analog inputs. The inputs are designed to cope with high voltages between the individual channels. The LogMessage 5000 is therefore capable of the problem-free measurement of non-isolated signals

LogMessage 6000 – universal measurement and monitoring

The LogMessage 6000 is equipped with more than 25 analog inputs. The device can be used for direct acquisition, monitoring and recording for any thermocouple or RTD sensor.

LogMessage 7000 – the thermocouple logger

The LogMessage 7000 can acquire measurements from up to 30 thermocouples. Configuration software is available to set channels to specific thermocouple types.

LogMessage 8000 – independent measurement and control

The LogMessage 8000 is equipped with 15 analog inputs and 12 synchronous digital inputs. The device also has 16 digital outputs to control and manage alarms and events.

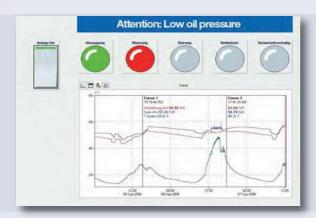
LogMessage 9000 – the universal logger

The LogMessage 9000 is equipped with 20 analog inputs, 2 analog outputs and 2 digital outputs. The device has an overall sampling rate of up to 1200 measurements per second and can directly acquire, monitor and record data from any thermocouple or RTD sensor.

Тур	LM 1000	LM 2000	LM 3000	LM 4000	LM 5000	LM 6000	LM 7000	LM 8000	LM 9000
Analog input (mV, mA, thermocouple*)	15		15	8		15	30	15	
Analog inputs (mV, mA, thermocouples, RTD)		10			16	10			20
Analog outputs (mV, mA)		1		2		1			2
Digital inputs (frequency measurement)		12 (11)	24	28 (2)				12 (11)	
Digital outputs		17	1	5		1		16	2
Sampling rate in measurements per sec.	600	600	600	10000	80	1200	1200	600	1200
Isolation voltage DC (AI to AI)	110	110	110	100	650	110	110	110	110
(*except LM4000)									

LogMessage is available in nine different versions. LogMessage is a genuine high-speed logger with sampling rates of up to 10,000 measurements per second.

The LM 5000 version has an increased isolation voltage of up to 650 VDC between inputs.



Web server included

LogMessage devices are equipped with internal web servers. The standard version displays current measurement data in a channel list as well as extensive configuration and maintenance information. In combination with the ProfiSignal WEB option, views can be generated and loaded into the LogMessage in HTML5.

Software channels

Software channels are capable of performing computations on online measurement data, and used for visualisation, storage or monitoring purposes. The processing of signals takes place independently within the LogMessage device and requires no PC support. There is virtually no limit on the number of software channels that can be used. Software channel computations run parallel to data acquisition and logging. Software channels are included in delivery.



Technical specifications are available on page 45.

Onlin	e analysis	Description
f(x)	Calculation channel	Any number of channels can undergo computation procedures. Functions include: basic arithmetic functions; trigonometry; binary and boolean operations
-8	Channel averaging	Computation of moving and triggered averages
307	Edge counter	Counter for impulses (high, low, and reset functions)
dat	Differentiator	Computes changes over time
_	Integrator	Numerical integration over time
\cup	Linearization	Corrective calculations on non-linear sensors
2359	Operating hours counter	Accumulates the time (in hours) of a digital signal's high-level
5 ² _×	Statistic channel	Computes moving and triggered statistical values (min, max, variant, standard deviation)
0	Stopwatch	Time measurement between two events
Moni	toring	Description
∽	Limit value	Generates events for threshold violations (over- / under-runs, inertia, hysteresis, process monitoring)
4 ®	Batch alarms	Generates a single alarm from multiple input channels
1	Wake function	Generates pulses at a chronological point in time (once a day, week, month)
1	Status monitoring	Evaluates status information for measurement data and generates an alarm

ProfiMessage – Modular data acquisition

Modular and secure

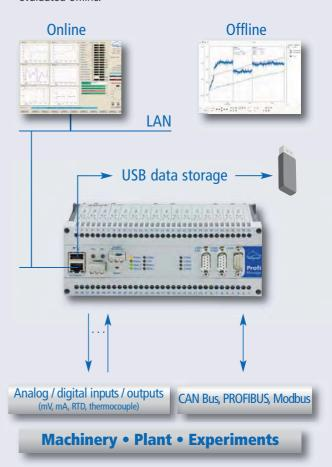
ProfiMessage is the new modular system for data acquisition, monitoring and automation of machinery, plant and test stands. ProfiMessage uses master and slave devices and a range of I/O modules to enable it to be adapted to any application.

ProfiMessage is for applications requiring high-speed, precision data acquisition with galvanic isolation, intelligent data preprocessing and monitoring functions. Areas of application range from the monitoring of industrial processes, plant and clean rooms through to data acquisition and test stand automation.

ProfiMessage devices have universal connectivity. The devices are equipped with flexible I/O modules and a range of field bus interfaces. Connecting to PLC control systems for data exchange is easy and problem-free. Measurement data is stored with extremely high time resolution making it particularly suited to systems for fault data acquisition and diagnostics.

The compact devices measure and store data as standalone, independent systems. An internal 16 GB memory is able to record.

The data can also be accessed online via an Ethernet interface, either manually or automatically according to predefined time plans. At the press of a button on the USB port, the data can be transmitted to a USB memory stick and evaluated offline.



Applications

- Modular data acquisition and monitoring
- Process data acquisition and data preprocessing
- Fault data acquisition and damage diagnostics
- Acquisition, processing and recording of PLC and field bus signals
- Monitoring device for process and vibration signals

- Automation device for experiments and test stands
- Intelligent data logger with high capacity memory
- Remote monitoring device for plant and machinery
- Laboratory data acquisition and automation

and automation

Intelligent monitoring and analysis

In conjunction with vibration measurement I/O modules, the ProfiMessage becomes a shaft and bearing vibration measurement device. Devices are then typically deployed in monitoring and analysis systems for condition monitoring. By attaching modems or router, users can use ProfiMessages as independent remote monitoring systems for plant, marine vessels, vehicles or similar decentralized machinery.

ProfiMessage devices are equipped with further functions in the form of software channels. Software channels enable functions such as threshold value monitoring, mathematical integration or online computations. They are extremely easy to configure. Users are then able to program their own monitoring or online analysis systems into the device without requiring any IT expertise. Delphin products stand out with this functionality. Users are then able to quickly and effectively deploy their ProfiMessage devices for their day to day requirements.

Functions

- Acquisition, recording, analysis of measurement data
- Monitoring and automation functions
- Combined process and vibration data
- Universal analog inputs with high precision capability
- Galvanic isolation across channels
- Simple, intuitive configuration and operation
- Ethernet interface for online operation
- USB interface for data memory read out
- Two PROFIBUS interfaces (single or redundant, according to PNO 2.212 V1.2)
- Four serial interfaces
- Freely configurable CAN bus interface
- Compact, modular design
- XML format configuration



ProfiMessage and ProfiLab with identical functions.


ProfiLab – for the laboratory

- Laboratory-proof, robust tabletop design
- 4 mm laboratory or BNC connectors



ProfiMessage – for industry

- Industrial-grade, compact design for cabinet installations
- Screw terminals



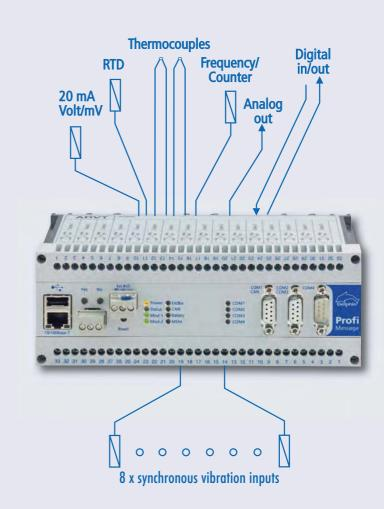
ProfiMessage – Functions

Universal and galvanically isolated

Depending on the type of I/O module being used, each input can be configured separately to measure mV, mA, RTDs and thermocouples. Universal inputs enable the measurement of voltages, currents or temperatures making ProfiMessage extremely flexible to deploy. ProfiMessage is also equipped with digital inputs, for functioning as status or frequency inputs, as well as digital / analog outputs.

A major benefit of the ProfiMessage device is the differential, high-precision and galvanic isolation of its inputs and outputs — isolation from channel to channel and from the power supply.

Earth loops and non-isolated sensors therefore present no problems. This unique system architecture enables problem free non-isolated measurement.



Simple and intuitive configuration

Configuration of ProfiMessage devices takes place using Configurator software that is included in delivery. The software gives a clear overview of channels, with operation being intuitive and similar to the Windows Explorer functioning. Double-clicking a channel opens a configuration dialog portraying all the channel's properties.

The individual configuration files are stored in XML format within the ProfiMessage devices and can therefore be accessed and updated offline using an XML editor.




I/O modules

Flexible and extendible

ProfiMessage master/slave devices can be equipped with two modules (see table bellow). Up to 20 slaves, with identical housings, can be connected to a master device. Data exchange between devices takes place via a real-time expansion bus using robust two-wire technology. Slave devices can be decentrally installed and administered from a master device. Nine different I/O modules are available

for ProfiMessage. A master or slave may contain either two identical or two different I/O modules. Master devices are also available without internal I/O modules for the exclusive processing of field bus signals — such devices can then function as PLC data loggers or deployed for process fault detection and diagnostic systems.



Pressure · Temperature · Rotations · Vibrations · Flow · Digital I/O · Meter reading

I/O- Modules	Analog inputs	Analog outputs	Frequency Status inputs	Status inputs	Switch outputs	Sum Samplingrate
ADGT	8 channels, V/mV, 20 mA, RTD, thermocouples					60 Hz
ADIT	10 channels, V/mV, 20 mA, RTD, thermocouples	1 channel 20 mA			1 channel	600 Hz
ADVT	15 channels, V/mV, 20 mA, thermocouples					600 Hz
ADFT	8 channels V/mV, 20 mA	2 channels 0 10 V DC	2 channels	2 channels	4 channels	10 kHz
AMDT	8 channels V/mV, 20 mA	2 channels 0 10 V DC	2 channels	2 channels	4 channels	10 160 kHz
AAST	4 channels, V/mV, 20 mA, RTD, thermocouples	4 channels 20 mA		2 channels	2 channels	600 Hz
IOIT				24 channels	1 channel	
ОТРТ				1 channel	24 channels	
DIOT			11 channels	1 channel	16 channels	

ProfiMessage – Interfaces

A range of interfaces

ProfiMessage offers a range of field bus interfaces. A master device has two PROFIBUS DP slave interfaces (redundant according to PNO 2.212 V1.2), one Modbus TCP, one Modbus RTU, and one freely configurable CAN interface. The interfaces can also be used to connect any serial measurement devices and sensors via RS232/485. An Ethernet high-speed connection is available for connecting ProfiMessage to a PC workstation or server.

PROFIBUS

ProfiMessage is equipped with two separate PROFIBUS DP slave interfaces. ProfiMessage integrates into PROFIBUS using GSD files. Virtually any analog or digital signal can be read or written from PROFIBUS. An option is available to switch the type of operation to redundant PNO 2.212 V1.2 PROFIBUS.

Modbus TCP / RTU

The LAN and RS485 interfaces can also transmit data via the Modbus TCP / RTU protocol. ProfiMessage supports both Modbus master or slave operation.

RS232 / RS485

The serial interfaces are able to function under different protocols. The protocols can be generated either by the user or by Delphin. ProfiMessage serial interfaces are being used in climate chamber operation, for laboratory equipment, for power measuring hardware and GPS receivers.

CAN bus

The CAN bus interface can be programmed as required. Any identifier from a CAN bus can be read, scaled, processed and stored.

LAN / TCP

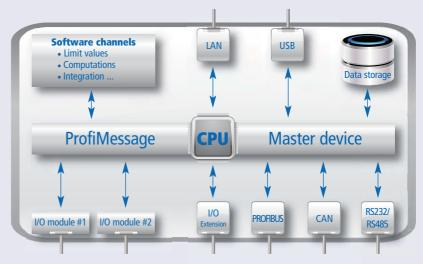
The LAN interface can be used to transmit all measurement data online, including software channels, at high speed via intranet or internet. Any networked PC can then access the ProfiMessage devices via this interface. There are also additional TCP services such as NTP, FTP, HTTP and SFPMP etc. available. The device's internal data memory can also be read out via LAN.

USB interface (Master)

The USB interface can be used to transmit data from the internal memory to USB memory stick.

Expansion bus

The expansion bus enables up to 20 slave devices to connected to the master device.



Extended functions

Intelligent and secure


Monitoring and automation tasks can be realised using ProfiMessage software channels. Software channels are pre-defined function modules that users can generate and configure per mouse click and then subsequently run within the device. All functions are performed autonomously by the powerful internal processor. This guarantees full operational security for the ProfiMessage device.

Onlin	ne analysis	Description	Examples
f(x)	Calculation channel	Performs computations between channels. Functions include: basic arithmetic operations, trigonometry, binary and boolean functions	Calculating temperature differences between two input temperatures
Ø	Averaging channel	Performs computations of moving and triggered averages	Average and highly sensitive signals from thermocouples
307	Edge counter	Counter for impulses (high, low and reset-functions)	Counting energy impulses (kWh)
dat	Differentiator	Computes changes taking place over time periods	Gravimetric feeders in laboratories
M.	Integrator	Numerical integration over time periods	Computing volumes from flows
Σ	Totalling channels	Time-independent addition of measurement data	Totalling of analog measurement data
レ	Linearization	Corrective computation for non-linear sensors	Linearization of a specific application PTC sensor
23:59	Operating hours counter	Accumulates hour times from digital signal high levels	Determining uptime / downtime patterns for machinery
s _X	Statistic channel	Performs computations of moving and triggered statistics (min, max, variance, standard deviation)	Determining the maximum value of an experiment
Ø	Stop watch	Measures time between two events	Determining switch times for valves or hermal switches
Moni	itoring	Description	Examples
<u>~</u>	Threshold value	Generates an event for a threshold violation (over / under runs, consistency, hysteresis, line monitoring)	Alarm for overrun of a storage temperature
◄ ®	Batch alarm	Generates an alarm from multiple digital input channels	Alarms from various parts of an installation are summarized in one notification
验	Wake-up	Generates impulses for absolute chronological events (once a day, week, month)	Determining daily statistics for production
1	Status monitoring	Evaluates status information from measurement data and generates alarms	Alerting of wire-breaks in an mA-signal
4	System monitor	Displays system information (CPU load, free memory capacity)	Alerting for a full data memory
Auto	mation	Description	Examples
	Setpoint channel	Automates setpoint curve with reset, stop and start triggers	Automatic temperature gradient for a climate chamber
100 C	FlipFlop channel	RS, JK, D, FlipFlop	Records digital states
	FlipFlop channel Impuls generator	RS, JK, D, FlipFlop Generates cyclical impulses	
			Energy counter reset, time synchronized every 15
1	Impuls generator	Generates cyclical impulses	Energy counter reset, time synchronized every 15 mins

ProfiMessage – Vibration measurement

Universal vibration measurement device

ProfiMessage devices are also suitable for vibration monitoring and damage diagnostics applications. Vibration and process data can be acquired, stored and monitored. Typical measurements are acceleration, velocity and wave length. The ProfiSignal software enables measurement data to be portrayed, analyzed and managed for alarms. The Vibro ProfiSignal option, specially developed for vibration measurement enables the data portrayal in FFT or Orbit diagrams.



Flexible applications

Vibration measurement technology can be universally deployed. ProfiMessage devices are monitoring hydro turbines and generator air gaps for vibrations in installations around the world. The devices are also being used in damage diagnostic systems for drives, shafts and bearings on ships. An especially innovative application is the acquisition and monitoring of combustion chamber and gas turbine vibrations (humming). Message devices in mobile vibration measurement cases are being used around the world as well as are being used in permanent test stand installations.

Various Applications for vibration measurement technology

- Shaft vibration
- Bearing vibration
- Combustion chamber vibration / humming
- Vibrations in housings
- Generator air gap
- Mobile vibration measurement
- Gear box vibrations

Product features

- Synchronous, parallel data acquisition from up to 16 vibration signals
- DSP supported signal processing
- Computation and monitoring of FFT spectrum directly in Message device
- Characteristic value calculation (Peak-Peak, Gap ...), order analysis
- Characteristic value monitoring / alarm management (text messaging, email)

- Notification to main control system via PROFIBUS-DP or Modbus RTU / TCP
- Trend and analysis of measurement data using ProfiSignal software via network
- Evaluation using orbit, FFT, cascade and x(y) diagrams
- Calculation of envelope frequency spectrum and vibration velocity

technology

Hardware AMDT

The I/O module AMDT is the base module for vibration measurement. A ProfiMessage master device can accommodate up to two AMDT modules. AMDT is equipped with eight synchronous analog inputs, rotation inputs and digital outputs. AMDT modules can be operated in conjunction with other I/O modules from the ProfiMessage series.

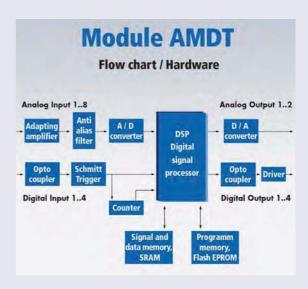
Practical technology

Delphin's standard version vibration measurement technology already has many practical functions. Its modular design enables adaptation to any size of application. Message devices can acquire vibration signals such as speed, acceleration and displacement as well as typical units of measurement such as pressure, temperature, flow and rotation. The Message device's compact, industrial-grade design, with detachable clamps and rail mountings, make them easy to install into cabinets and housings.

Hardware and software from Delphin provide complete systems for all vibration measurement requirements.



Vibration module functions



Inputs / outputs per module

- 8 parallel analog inputs
- Synchronous sampling, flexible triggering
- 160 KHz sampling rate, adapted anti-alias-filter
- 4 digital inputs, potential isolation,
 2 inputs with frequency counters, 3.5 V high-level
- 4 digital outputs, potential isolated, switching voltage max. 50 V@2.5 A

FFT / frequency spectrum

- Flexible parametering of frequency range, line numbers and frequency resolution
- FFT algorithms for 1024, 2048, or 4096 points or with 400, 800, or 1600 lines
- Standard 'Hanning', and 'Flat Top' window functions
- Averaging of frequency spectrums

Characteristic values

- Arithmetical average, TRMS
- Peak-Peak, min / max values
- Amplitude / frequency of the main vibration
- Amplitude / phasing of synchronous shaft vibrations and dual-shaft synchronous vibrations
- Selective frequency band evaluation



Complete system

ProfiSignal is a complete software system for data acquisition, analysis, visualisation and automation. The software is very user-friendly and combines professional functionality with easy operation.

ProfiSignal provides a clear and logical overview of all measurement systems: whether for single or multi-thousand channel applications. For new users, ProfiSignal is quick to learn. ProfiSignal is modular, scalable and available in three versions: Go, Basic and Klicks. Each version has backward compatibility for operability, data files and application projects.



and test engineering

Overview of software modules

ProfiSignal Go

ProfiSignal Go is a runtime system enabling measurement data to be displayed and analyzed in just three steps. The Go version is able to analyze large volumes of offline and online data.

- Data acquisition and recording
- Data analysis and calculations
- Online and offline trends
- Data export and print outs

ProfiSignal Basic

ProfiSignal Basic, like ProfiSignal Klicks, is a developmental system for generating custom systems with visualization and trend functions.

- Operation and observation
- Process visualization
- Report generation

ProfiSignal Klicks

ProfiSignal Klicks is software for test automation and the programming of control systems.

- Automating test stands and process control systems
- Automating evaluation and analysis functions
- Generating parameter graphs
- Selective frequency band evaluation

ProfiSignal Go	ProfiSignal Basic	Profisignal Klicks
Data acquisition	Monitoring	Automation
Runtime system	Development system	Development system
Online trends	Logger substitute	Test stands
Historical measurement data	Fault analysis	Technical installations
Alarm tables	Acquisition of fault data	Laboratory automation
Data export	Damage diagnostics	Automated processes
	Quality assurance	Acquisition of operational data
	Remote monitoring	SQL interface
		Comprehensive reporting

Typical applications for Go, Basic and Klicks

Measurement database included

Measurement hardware configuration takes place with the DataService / Configurator software included in ProfiSignal. The software configures hardware and software interfaces, and records data securely and permanently.

The DataService saves measurement data to a database. Any ProfiSignal version on the network can then access these databases and immediately display their data as trends.

ProfiSignal DataService / Configurator

- Configures hardware
- Records data to data files
- Records data to databases
- Calculation functions
- Monitoring functions
- Event alarms (email, text message, fax)
- User management and password protection systems
- Standard software interfaces (OPC, Modbus ...)
- Customized software interfaces (OCX, .NET ...)

ProfiSignal Go – Data acquisition and

Monitoring and analysis

ProfiSignal Go enables measurement data to be saved, displayed as trends, analyzed and exported in ASCII and CSV formats. Just a few simple steps are required to go from measurement channels to trend output.

Online and offline measurement data can be continuously evaluated in trends. Go offers the following diagrams:

- y(t) diagram
- y(x) diagram
- Characteristic curve
- Oscilloscope
- Digital logical analysis



The diagrams can be run simultaneously. There are no restrictions on either the volume of measurement data or the number of channels.

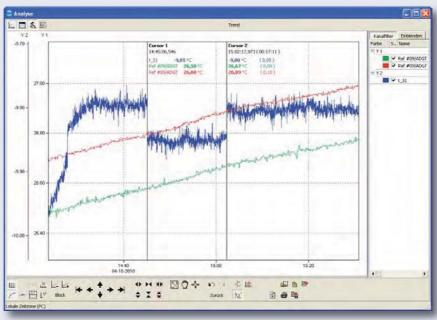
Limitless trend options

The DataService enables uninterrupted portrayal of online and offline measurement data. Users can zoom in on archived data during a measurement run. This function is unique and especially valued by users.

ProfiSignal Go is also capable of processing large data volumes. The Go recording algorithm ensures readability of all information at the highest zoom settings. Peaks remain visible even for extremely long time ranges. This function facilitates the searching of maximum/minimum values.

Efficient recording of measurement data

ProfiSignal Go includes the complete DataService software. This software enables convenient data storage and archiving functions. Measurement data can be stored to files or to databases.



ProfiSignal Go trend

analysis

Product features

- Monitoring and analysis of any type of measurement data
- Recording tests to separate files
- Permanent storage to databases
- Portrayal in trends
- Uninterrupted switching to offline mode
- ASCII export as CSV files
- Print out or EMF export

- Offline calculation functions
- Statistical evaluation
- Analysis with cursor functions to usec
- Recording of diagram configurations
- Evaluation of digital signalling processes
- Alarm functions for digital events
- Email or fax notification of alarms

Various Applications from ProfiSignal Go

- Mobile and fixed data acquisition
- Laboratory data acquisition
- Measuring at installation
- Measuring service data
- Process data acquisition and analysis
- Fault diagnostics and recorder functions
- Experiments and testing

Measurement data analysis Reports / Protocols Reports / Protocols

A range of interfaces

ProfiSignal Go is for use with Delphin's Message and Expert series. ProfiSignal Go is also equipped with an OPC Server and Client, a Modbus TCP interface and a programming interface. Drivers are also available for all the standard data acquisition systems, e.g. VXI, HBM, NI, PSI and the ADAM modules. The modular design enables inexpensive programming interfaces.

Alarm table – monitoring and alerting

In conjunction with the DataService, ProfiSignal Go provides a diverse range of alarm and monitoring functions. In the event of alarms, digital outputs can be switched and users notified via email. An alarm table provides an overview of current and archived alarm events.

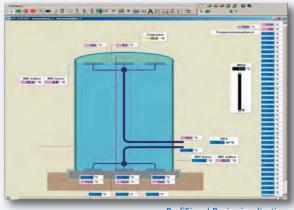
ProfiSignal Basic - Operation and

Customized applications

ProfiSignal Basic is a complete software package to meet user requirements in the fields of measurement data acquisition, operation and monitoring. Basic provides ready to use modules for:

- Acquiring measurement data
- Monitoring processes
- Operating and observing test stands
- Generating reports
- Basic automation

ProfiSignal Basic is designed to be fully configurable and compatible for continuous processes (e.g. operational data acquisition) as well as batch processes (e.g. data from experiments and trials). Basic includes basic automation functions for measurement procedures. Basic includes every function from ProfiSignal Go.



ProfiSignal Basic visualization

Operation and monitoring

A large range of operation and observation objects enable the simple generation of process visualization diagrams. These are available with analysis functions. Operating and monitoring functions can be organized into viewing images. Even inexperienced users are able to quickly generate their own applications. These are generated in development mode and can then be switched for operation to runtime mode.



0

Applications are generated with ProfiSignal in the development mode and switched to runtime mode for operation.

Continuous evaluation

The integrated DataService, especially suitable for large amounts of data, enables historical data to be immediately displayed on the screen at high-level resolution. Evaluation can take place from the company network or from anywhere in the world. Measurement data can be stored over extremely long periods of time. For vibration analysis or for the evaluation of transient events, data can easily be acquired and stored at kHz-sampling-levels. Recorders allow data acquired for specific tasks to be stored in separate files on the PC.

observation

Product features

- Runs multiple applications simultaneously
- Diverse operating and observation functions
- Monitoring and analysis of any measurement data
- Recording data from experiments to separate files
- Permanent data storage to databases
- Portrayal of online and offline data in trends
- Basic functions for automation
- Formula editor
- ASCII data export in CSV files

- Custom-made reports
- Offline calculation functions
- Statistical evaluation
- Analysis with cursor functions to µsec resolution
- Recording of diagram configurations
- Evaluation of digital signalling processes
- Alarm functions for digital events
- Email or fax notification in alarm event

Various Applications from ProfiSignal Basic

- Mobile and fixed data acquisition
- Laboratory data acquisition
- Test stand measurement technology
- Clean room monitoring
- Visualization of operational data
- Process data acquisition and analysis
- Experiments and tests
- Machine visualization

Desic Operation/Observation Parameter / Recipe input Reports / Protocols Reports / Protocols

Measurement data analysis

A range of diagrams are available for measurement data analysis. Y(t) diagrams enable high resolution portrayal of continuous processes over long time periods. This is particularly beneficial for quality assurance and fault diagnostic systems. Both slow and fast signals can be combined in one graph. A formula manager enables online and offline computations of measurement data as well as the recording and portrayal of computed results. Complex efficiency computations as well as basic temperature averages are simple to perform.

Reports and protocols

As well as measurement data and computed data, a report may also contain objects such as y(t) diagram (trends), y(x) diagram (characteristic curves), tables, illustrations, input data and text. Reports can be generated and archived automatically according to time or events. This is an ideal tool for quality assurance, quality certification and accounting purposes.

ProfiSignal Klicks - Complete with

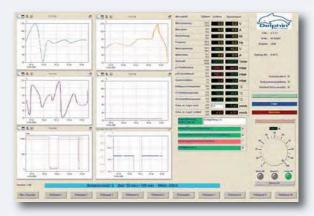
All in one

Klicks is the complete package with the entire ProfiSignal functions in one system. Klicks includes a structure diagram in which processes can be graphically portrayed as procedure blocks. Each block is created according to "programming by selection". Programming takes place at the click of the mouse. The learning of a programming language is unnecessary. ProfiSignal includes blocks for the following tasks:

- Data acquisition
- Operating and observation
- Report generation
- Automation
- Parameter management

ProfiSignal Klicks enables test stand and laboratory automation, measurement data evaluation and accounting and requires no programming knowledge required.

To complete the range of functions there are input templates for test parameters and recipes and documentation functions for protocols. Klicks provides users with a single package to generate their own automating and testing applications. ProfiSignal Klicks contains all the functions from ProfiSignal Basic and ProfiSignal Go.



ProfiSignal Klicks visualization


Test parameters and recipes

A parameter input screen is an important tool in test engineering and laboratory automation applications, and allows for the input of test parameters, recipes and batch data. Complete input and option templates can easily be generated, as can process visualization and viewing screens. ProfiSignal's SQL option makes it possible to import parameters directly from company databases. This reduces working times and eliminates input errors.

Process control

Klicks has been developed for technicians, engineers and scientists who want to generate their own processing procedures but without having to invest extensive time into programming skills. The Klicks automation language does not require the learning of a programming instruction set

nor the typing in of instructions and commands. This eliminates any syntax errors from occurring. Full focus can then be given to the process control — a structure chart can be generated at just a few mouse-clicks.



Program module with Klicks

automation

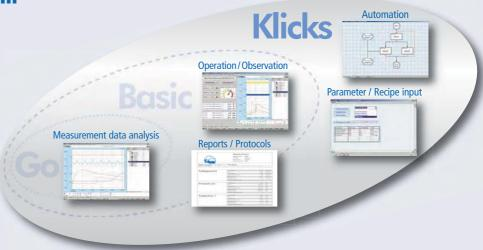
Product features

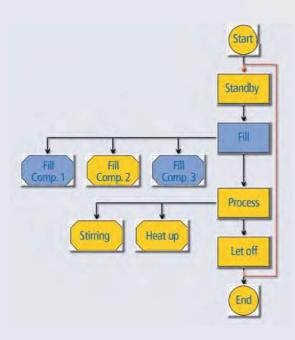
- Synchronous or asynchronous execution of multiple applications
- Automation functions and structure charts
- Includes Klicks programming language
- Diverse operating and observation functions
- Monitoring and analysis of any measurement data
- Recording to data files and databases

- Parameter data management
- Display of online and offline data as trends
- Formula editor
- Custom reports
- Offline calculation functions
- Full trend functions

Various Applications from ProfiSignal Klicks

- Mobile and fixed data acquisition
- Automation of test procedures
- Generation of process control
- Automation of measurement requirements
- Laboratory automation
- Product testing
- Experiments and testing





Structure chart

The structure chart is made up of special symbols that serve as containers for programming instructions. Double clicking on a symbol opens an instruction editor. This gives users the option of maintaining and updating applications or completed programs, even years into the future.



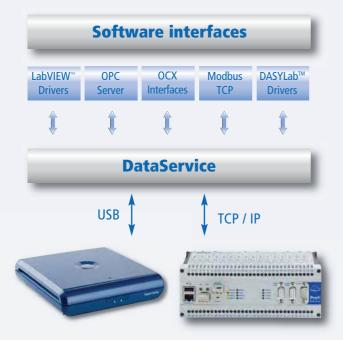
ProfiSignal interfaces

ProfiSignal is equipped with optional interfaces for connecting external software and hardware. Drivers are available for data exchange with NI LabVIEW™ and DASYLab™. Sensors and other control and measurement systems can be connected to ProfiSignal via OPC Server / Client and Modbus TCP. An API interface enables ProfiSignal to be integrated into high-level languages. OCX and .NET interfaces are also available.

ProfiSignal can also be connected to external hardware. A range of drivers are available to connect external hardware. The following are examples of supported hardware: VXi, PSI, HBM, WinSocket and many others.

Product features

- Multiple interfaces for external hardware and software
- High transfer rates supported
- Compatible with latest software versions
- Simple installation
- Full documentation



ProfiSignal Runtime

Once a ProfiSignal project has been completed in development mode, a Runtime licence then enables its operation. ProfiSignal Runtime licence contains only ProfiSignal's runtime mode. Only completed projects that have been transferred to runtime mode can be started. Runtime mode is not intended for the creating of new projects. Runtime includes all ProfiSignal options available in the development mode.

Product features

- Manipulation safe running of ProfiSignal projects
- Projects contained within one file
- Easy to copy applications to multiple PCs
- Inexpensive solution for OEM applications
- No development mode required





Technical specifications are available on page 47.

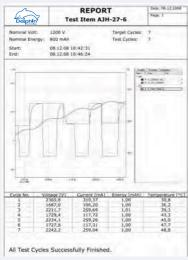
Viewer and options

ProfiSignal Viewer

The ProfiSignal Viewer enables offline analysis of measurement data files and reports generated by ProfiSignal. ProfiSignal Viewer is suitable for users who require only data analysis or export, e.g. to ASCII or Excel files, and not the system's full functioning or online data features. The Viewer includes ProfiSignal options for trend diagrams and characteristic curves, e.g. cursors, markers, export and statistical functions.

Product features

- Offline analysis and export of measurement data
- Offline analysis and processing of reports
- Diagrams, e.g. trends, characteristic curve, orbit and FFT Orbit, FFT diagrams
- Diagram functions, e.g. cursor, export, markers, statistics etc.
- Dynamic reporting with access to all measurement data plus time-stamps
- Display and processing of reports



Report extract of QM standard

ProfiSignal options

A range of options are available for ProfiSignal Basic and Klicks. Single or multiple options can be acquired depending on user requirements.

1 Vibro option (Basic and Klicks)

The vibro option has been specially developed for vibration measurement applications:

- Online / offline portrayal, evaluation of measured data using the AMDT vibration I/O module
- FFT, cascade, time signal and orbit diagrams
- Process measurement data and vibration data within a single system

2 AlarmManagement option (Basic und Klicks)

The alarm management option records, visualizes and manages alarms. Email or fax messages can be sent in the event of an alarm:

- Any number of alarms can be set up using the DataService
- Alarm acquisition takes place with date and time recording at millisecond resolution
- Alarm notification via digital outputs using sound data formats or visualization objects
- Alarm history in the form of alarm lists

3 SQL option (for Klicks only)

The SQL option links ProfiSignal data to company database or ERP systems:

- Integrated SQL interface for data exchange with other databases, e.g. for test sample parameters
- Connection to ProfiSignal via ODBC-functioning enabling read / write of data



Vibration visualization and analysis

The ProfiSignal Vibro option extends existing ProfiSignal functions with FFT, cascade, time signal and orbit diagrams and enables the portrayal of vibration data that has been acquired and calculated from the AMDT vibration module.

Fully integrated into ProfiSignal

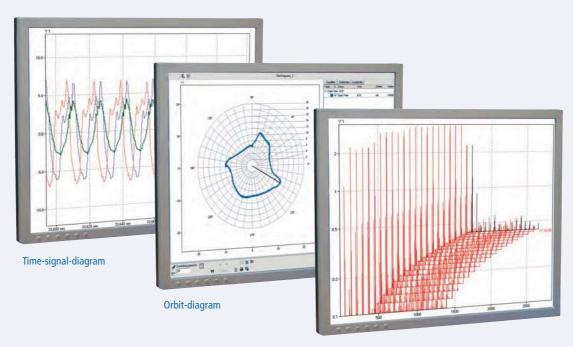
The full integration of vibration analysis into ProfiSignal means Delphin systems can be used to simultaneously portray process data and vibration data as characteristic values in digital / analog displays or in graph format.

Unlimited documentation

A ReportGenerator enables user-defined documentation for vibration data as FFT or cascade graphs as well as envelope spectrum curve analysis. Orbit and trend graphs provide for the graphical representation of kinetic shaft orbits including maximum S_{max} deflection and angular position / phase.

Extensive range of functions in one system

The ProfiSignal Vibro option provides individual shaft vibration diagnosis in gas / steam / hydro turbines, super chargers and motors. The Vibro option can also be used for bearing vibration analysis in electric motors and roller bearings.



FFT-cascade-diagram

Option AlarmManagement

Data acquisition, monitoring and alarm functions

The ProfiSignal AlarmManagement option provides important additional functions concerning monitoring and alarms. Modern monitoring systems should not only acquire data — they must also be able to issue alarms when faults occur. An obvious requirement here is a user management system with graded levels of access rights. ProfiSignal AlarmManagement functions also include alarm audittrails and uninterrupted alarm recording.



Alarm table

Alarm classification

Alarm classifications are the foundation for a practical and workable alarm management system. Specific rules, e.g. on limit values, can be defined as required and then allocated varying priority levels.

Action and reaction

Each rule has a pre-set action. This might be notification sent via text-message, fax or email, or a warning sent to a main control system, or a digital output switch to shutdown a process or issue a sound alarm.

Visualization

Alarm tables can be easily incorporated into an existing visualization. The large range of configuration options provide an easily manageable alarm system, even for systems with many channels.





Alarm outcomes are linked directly to the corresponding trends.

Complete systems – mobile measurement

Measurement case provides mobility

Users appreciate the benefits of the mobile measurement case because of its unrestricted flexibility and detailed, high-resolution measurement data, e.g. for fault analysis. An integrated data logger (16 GB) can record up to 2 billion measurement values including time stamps; the data logger can operate independently, with or without PC support. Universal connectors are available for measuring mA and mV signals, thermocouple and RTD sensors as well as vibration sensors.

Internal signal conditioning simplifies working procedures and saves on the need for expensive measurement transducers or any other additional equipment. Galvanic isolation and differential inputs prevent interference from process signals or earth loops. The user-friendly ProfiSignal PC software enables acquired measurement data to be visualized, analyzed, and archived. There are also functions for the monitoring, operating and automating of entire or partial processes.



Vibration measurement case

The vibration measurement case is intended for practitioners in vibration measurement. With just one case, it is possible to acquire displacement, speed and acceleration signals. This option is also available for process signals.



The measurement cases shown here are just two examples from the Delphin range. We can supply any measurement case to your specific requirements.



Universal measurement case

Universal measurement case

The universal measurement case is made of an extremely robust synthetic material and can cope with any bumps or knocks during transport or operation. The measurement case can acquire 25 analog signals as required. Connection can be made with 4 mm connectors, screw terminals, thermo-connectors, BNC or user-defined connecting points. There is also an option for digital input acquisition. Power measurement is also possible.

case and 19"-measurement devices

64-channel thermocouple measurement device

The 64-channel thermocouple measurement device (64-KTM) is a compact measurement system in a 19"-housing and intended for high-precision measurement of 64 thermocouples of any type. The 16 GB data memory acquires and saves the measurement results independently and over months. A TCP interface to a network is available for online measuring. The measurement channels are high resolution and can achieve, depending on thermocouple and measurement area, an absolute accuracy of < 0.2 K.



A 64-KTM master can be extended at any time with 64-channel slave devices, with the same 19"-housing, therefore providing a total of over 5,000 measurement channels. The device includes the ProfiSignal Basic software for measurement data archiving, and online / offline measurement data analysis. A driver is also available for all current measurement technology software or OCX driver. In developing the device, particular attention was given to cold junction compensation and high-precision.

Universal testing device

The universal testing device (UPG) enables automated testing of plant, machinery and components. Thermocouples, RTDs and other sensors can be directly connected; there is also a measuring capability for electrical AC/DC data. Setpoint and control channels provide for the automation of testing procedures.

The UPG includes a 19" tabletop housing design with a measurement data display as well as connection sockets for AC/DC data U, I and P (3-phase). On the rear side are 24 analog inputs for connecting thermocouples (any type); 8 of these have increased galvanic isolation of up to 650 VDC for potential-based temperature measurement. Parallel to these are 8 channels wired to 4 mm laboratory connectors enabling thermocouple, RTD, resistance, mA signals or DC volt signals to be measured. There are also 14 digital inputs, 18 digital outputs as well as 4 analog inputs and 4 analog outputs for control tasks.

230 V loads can be directly connected. Frequency and impulse counters up to 30 kHz are available. There are rear side screw terminals for these channels.

The device can perform measurement and control tasks entirely autarchic and independently, which is of particular benefit in endurance testing. It has an 16 GB internal memory with the user interface being a normal PC with network compatibility. The user-friendly ProfiSignal software is included in the delivery.



The products shown here are just a few examples from Delphin's complete range of 19" products. We can supply custom-made 19" measurement systems to meet your specific requirements.



Industry solutions

Tried and tested turnkey applications

Product development requires a multitude of tests to deliver information on quality assurance and conformity to safety and other standards. Delphin systems enable automation of the norms, standards, and directives involved in these testing and evaluation procedures.

Users of Delphin products benefit from its many years of experience and the expertise it has acquired in developing industry solutions. Delphin's standard entry products can deliver individual solutions that guarantee a long term return on your investment. The following are examples of industry solutions currently in operation.



LPG – luminaire testing complying to

You will find more information in the detailled LPG brochure.



Heating, cooling, and air-conditioning systems

Reducing emissions requires a multitude of high precision and complex measuring procedures. These are being performed on heating systems and their components (e.g. furnaces, boilers, hot water supplies, heat exchangers, and solar systems).

The measuring systems in operation are highly flexible and enable the connection of fluid and condensate scales, gas meters, and sensors (e.g. thermocouples, RTDs, flow meters, and pressure converters).

Testing can be run, monitored, and evaluated from a PC via integrated Ethernet interfaces.

Once testing is completed, the automatically produced reports and documentation can be read, modified, and converted into PDF format with an easy to use report viewer function. Measurement data and trend reports can be exported at a mouse click to standard software packages such as MS Office.

Testing procedures

- Furnace data acquisition from oil, gas, and wood burning systems
- Boiler efficiency measurement
- Monitoring operation and determining standard efficiencies
- Determining performance indicators, continuous rating, and storage capacities
- Measuring start-up pressures
- Charging and heat-up patterns within storage systems
- Testing of regulating and thermostat systems

Household appliances

A wide range of tests are required to ensure the quality of household appliances and their components and product liability legislation has increased these requirements. Lead times from product development to product launch are becoming increasingly shorter making automated testing procedures even more important. Automation is required for product certification during the development phase and for endurance testing in product quality and reliability.

Delphin testing systems in the household appliance industry feature a full range of functions and a high level of automation. All functions are available from a single desktop and range from test sample conditioning through to automated evaluation. The turnkey solutions include software and hardware tailored to individual requirements.



Testing household appliances

- Extraction hood testing according to EN 60335
- Testing of temperature controllers/ switches etc.
- Mechanical and electrical endurance testing
- Development phase measurements
- Energy labelling and classifying

Switches and components

Delphin switch-testing systems can test micro switches (used in household appliances), thermostats, temperature regulators, and power switches.

Flexible systems of hardware and software enable both endurance testing during development and end testing.



Complete testing system

Switch testing

- Turnkey system with intuitive software
- Multiple, independent testing units within a single system and PC
- Fully automated testing and automation
- Time and cost savings in development and certification
- Testing of contact resistances, temperatures, electrical values
- Operating of mechanical equipment at the test periphery
- Documenting quality of test sample and third-party components

Services

Applications development by Delphin

The versatility of Message devices and the powerful ProfiSignal software means Delphin products are suited to small, simple applications as well as large, complex systems. Moreover, Delphin products can be used in virtually any branch and application field. ProfiSignal software is a particularly powerful tool and is equipped with many practical functions. Users praise its structuring and simplicity.

Many Delphin users develop their own applications; others make use of Delphin's application development service. Our engineers have been working with the products for many years and know every detail. If you use our services for application development, we will guarantee you smooth and trouble-free development of your system — from engineering through to training.





Benefit from Delphin's turnkey application development or choose specific services and consultancy expertise to complement your own system development.

Services in application development

- System specification preparation
- Development of a complete ProfiSignal application
- Design and realization of visualization views for operating and observation
- Creation of input templates
- Development and testing of Klicks programming
- Layout and operation of reports and output with measurement results
- Message device configuration

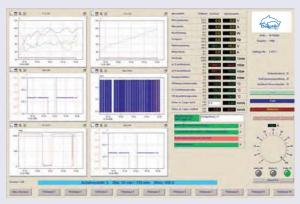
- Development of serial drivers
- Development of specific software modules
- Design of cabinet constructions
- Preparing full documentation
- Software installation and software configuration
- Factory acceptance tests
- Installation and system commissioning
- User training
- Maintenance and servicing

Application development

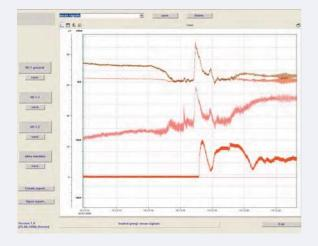
Completed projects

Test stand automation – compressor testing

At a pump manufacturer, simultaneous and automated production testing takes place at seven parallel test stands. Each test stand can be started and stopped from a PC. Test output is transferred via ODBC to a production database. The test commences with parameter input. The user selects from predefined test samples and determines the type of sample to be tested. The recording and saving of measurement data then occurs at the press of a button. A color-change on a digital display indicates data that is outside the permitted range.



User interface with trends and operation elements



Individual trend diagram


Completed projects

Environment simulation and endurance testing – climatic cabinets

Eight cooling and four climatic cabinets are being operated in a chemicals research department. The cabinets contain samples that are subjected to interference through environmental simulation. A TopMessage device saves temperatures from an RTD sensor, with the limit parameters being set at a PC. A user management system has been configured within ProfiSignal Klicks. Depending on user rights, users may view current temperatures and trends and adjust limit values. Hard-copy documentation takes place automatically.

Cabinet construction

Delphin provides the design, manufacture, testing and documentation of individual customer solutions for cabinet construction. It includes, alongside the Message devices, all other necessary components — from power supplies through to relays. Delphin produces small housing cabinets as well as complete cabinet systems.



Calibration

Calibration service

Every Delphin measurement system is supplied as calibrated according to ISO 9001 and DKD*.

Following purchase, Delphin also provides a re-calibration service and, if required, the re-adjustment of devices and equipment.



For both on-site calibration and calibration at Delphin, the customer receives calibration certification according to DKD* standards.

*Deutscher Kalibrierdienst (German calibration service)

Calibration service from Delphin

Calibration of devices at Delphin is recommended when the user has the opportunity of sending the devices to us. Just agree a date with our calibration team and send us your devices.

On-site calibration

Major setups may be difficult to dismantle to enable off-site calibration. We therefore offer on-site calibration of your equipment. We have mobile, modern calibration instruments that allow us to perform calibration directly on your equipment and, if necessary, to make adjustments.



User benefits for on-site calibration:

- Minimum downtimes because devices remain on-site
- Minimum interruption in measurement processes because devices are calibrated in series
- Fixed calibration dates

- No time or costs regarding dismantling, postage and re-installation
- No transportation risks
- Devices remain in their tempered environment

Training – Installation – Service

Training – general or specific

Delphin training courses inform you, with specialist and practical knowledge, of the many different applications that can be realized using ProfiSignal and Message devices. Training courses are designed according to the needs and requirements of the participants. We offer basic courses, advanced courses as well as custom-designed courses.

Training can take place either at Delphin or on-site. There are benefits in having training events exclusively intended for your staff — we can then tailor the courses directly to your specific needs and requirements.

Installation

Our services also include work acceptance tests and partial or full installation. We agree on a date between you and one of our experienced application engineers; this will guarantee a smooth and time-saving integration of the measurement technology into your existing hardware and software environment. You want to perform the installation yourself? We can also offer you support and advice here.

Service packages

Our services extend far beyond the installation and user training of your measurement applications. Delphin customers are long-term customers and also benefit from our premium service packages concerning

- Maintenance and repair
- Service hotline
- Update service

We are constantly updating and extending our service provision. Visit us at www.delphin.com or call us to find out what we currently offer.



Expert Key – Technical specifications

	Expert Key			
Device type	100	200		
Analog inputs	14	28		
Current source for RTD	4	8		
Sensor types	mV, mA, thermocou	uples, RTD, Pt100(0)		
Resolution	18 Bit			
Sampling rate	100 kHz			
Measurement range	± 100, 200, 500 mV; ± 1, 2, 5, 10 V			
Compensation	yes / 1	yes / 2		
Galvanic isolation	y	es		
Analog outputs	2	2		
Resolution		Bit		
Max. output rate	50	Hz		
Output voltage / current	0 10 V / ± 10 V / 0 20 mA / 4 20 mA / ±20 mA			
Galvanic isolation	y	es		
Digital inputs	8 to 12	1		
Input voltage / current		, 48 V / 2,7 mA		
Logic voltage level		t / > 3 V = high		
Max. input frequency	1 MHz or 10 kHz			
Galvanic isolation	y	es		
with counter function	8 to 12	1		
Counter resolution		Bit		
Max. input frequency / resolution	1 MHz / 1 μs or	10 kHz / 100 μs		
Measurement range		MHz or 10 kHz		
Max. input voltage / current	5 V, 12 V, 24 V,	, 48 V / 1,5 mA		
Galvanic isolation	y	es		
Digital outputs	4 to 8	1		
Max. switching voltage / current	30 V / 1 A or 40 V / 0	0,75 A or 50 V / 0,6 A		
Max. output rate	10 Hz			
Galvanic isolation		es		
with PWM function	4	1		
Duty cycle		1:500		
Max. switching voltage / current	30 V / 1 A or 40 V / 0,75 A or 50 V / 0,6 A			
PWM basic frequency	5 Hz 10 kHz			
Galvanic isolation	y.	es		
General technical information				
Sensor connection		0,14 2,5 mm² openings		
Power supply		ower supply		
Max. power input	6 Watt			
Power supply		4 VDC		
Temperature range	0 50 °C			
Environmentally friendly	RoHS conform			
Interfaces: USB or Ethernet	USB 2.0 high speed / LAN 100 BaseT			
Expert Key L 100/200 dimensions	50 x 185 x 215 mm			
Expert Key L 100/200 weight Expert Key C 100/200 dimensions	750 g			
Expert Key C 100/200 difficulties Expert Key C 100/200 weight	57 x 280 x 208 mm 1.500 g			
Expert Key P 100/200 Weight Expert Key P 100/200 dimensions	495 x 135 x 305 mm			
Expert Key P 100/200 unifications Expert Key P 100/200 weight	495 X 135 X 305 IIIIII 6.500 g			
Expert Key M 100/200 dimensions	406 x 330 x 174 mm			
Expert Key M 100/200 weight	5.100 g			
Expert ney ivi 100/200 weight	5.100 g			

LogMessage – Technical specifications

	LogMessage		
Analog inputs			
Voltage/current measurement ranges	± 156 mV ± 10 V / 0/4 20 mA		
Sensors	Thermocouples of any type; integrated temperature compensation;		
Selisors	resistance thermometer RTD, NTC and linear resistances to 10 $\text{k}\Omega$		
	750 VDC to the system and power supply;		
Potential isolation	650 VDC between channels for LogMessage 5000;		
	100 VDC between channels for LogMessage 4000; 110 VDC between channels for other versions		
	24-Bit precision V, mA 0.01 % from accumulated value;		
Resolution	14-Bit measurement precision: V, mA 0.1 % from accumulated value for LogMessage		
	4000; Pt100: 0.1 K; Pt1000: 0.05 K; thermocouple 0.1% from accumulated value		
Analog outputs			
Resolution / potential isolation	16-Bit / 750 V; 12-Bit for LogMessage 4000		
Output signal	0/4 20 mA at a maximal max. load 650 Ω ;		
	0 10 V min. 2.5 k Ω for LogMessage 4000		
Digital inputs			
Potential isolation	2,5 kV		
Input measurement range	low: 0 1.5 VDC@0 1.5 mA / high: 3.5 90 VDC@2 mA		
Frequency / counter inputs			
Potential isolation / measuring range	2.5 kV / low: 0 1.5 VDC@0 1.5 mA / high: 3.5 90 VDC@2 mA		
Measurement frequency	up to 30 kHz at TTL-level		
Digital outputs			
Potential isolation	2,5 kV		
Switching voltage	max. 50 VDC@2.5 A		
Data storage			
Standard size / measurement data	Partitionable storage, standard: 3.5 GB; max. 250 million measurement records		
Max. size / measurement data	15.5 GB; up to 1 billion measurement records;		
	15.5 GB; up to 7 billion measurement records for LogMessage 4000		
Interfaces			
Mechanical design COM 1 / COM 2	RS485, 9-pole Sub-D-connector, DIN EN ISO 19245-1		
Mechanical design COM 3 / COM 4 Protocols COM 1 COM 4	RS232, 9-pole Sub-D-plug		
	Modbus RTU Master / Slave, customer-specific protocols RJ45 (8-pole STP-connector), 100 BaseT protocol:		
Ethernet	TCP/IP, HTTP, SMTP, NTP, Modbus TCP Client / Server		
USB	USB 1.1 for memory read out		
CAN	9-pole Sub-D-connector, protocols: CAN Raw; baud rates: 50 k 1 MBaud		
General technical information			
Dimensions	200 x 73 x 118 mm		
Weight	1 kg		
Rail mounting	DIN EN 50023 or screw fixings		
Signal connections	Detachable screw terminals, 33 terminals in 2 rows, lead protection,		
Temperature range	connecting cabling max. 2.5 mm ² -20 60 °C		
	12 36 VDC / 12 28 VAC eff. / ± 10%;		
Power supply	at AMDT/ADFT min. 18 VAC/DC; power input: < 10 Watt		

ProfiMessage – Technical specifications

	ProfiMessage / ProfiLab
Analog inputs	11011111233age / 110112al
Voltage range / Current range	± 156 mV ± 10 V / 0/4 20 mA
Thermocouples	any, all types, integrated temperature compensation; resistance thermometer Pt100(0), NTC and linear resistance to 10 k Ω (not ADVT)
Potential isolation	750 VDC for system and supply; 400 VDC between channels at ADGT module 2.0; 650 VDC between channels at ADGT module 3.0; 110 VDC between channels in other modules
Resolution	24-bit (≈7 decimal places) precision: V, mA 0,01 % v. accumulated value Pt100:0,1 K; Pt1000: 0,05 K; thermocouple 0,1% from accumulated value
Analog outputs	
Resolution / potential isolation	16 Bit / 750 V
Output signal	0/4 20 mA at maximum burden 650 Ω
Digital inputs	
Potential isolation	2,5 kV
Measurement range	low: 0 1,5 VDC@0 1,5 mA / high: 3,5 90 VDC@2 mA
Frequency / counter inputs	
Potential isolation / measurement range	2,5 kV / low: 0 1,5 VDC@0 1,5 mA / high: 3,5 90 VDC@2 mA
Measurement frequency	up to 30 kHz to TTL-level
Digital outputs	
Potential isolation	2,5 kV
Switching voltage	max. 50 VDC@2,5 A
Data storage	
Standard size / measurement data	Storage partitionable, standard: 500 MB; max. 250 million measurement values
Max. size / measurement data	16 GB; up to 1 billion measurement values
Serial interfaces	
Physical equipment COM 1 / COM 2	RS485, 9-pole sub-D connector, DIN EN ISO 19245-1
Physical equipment COM 3 / COM 4	RS232, 9-pole sub-D connector
Protocols COM 1 / COM 2	PROFIBUS DPV1 Slave (both interfaces), also redundant, according PNO 2.212 V1.2
Protocols COM 1 COM 4	Modbus RTU Master / Slave, custom specific protocols RJ45 (8-pole STP-socket), 100 BaseT
Ethernet	Protocols: TCP/IP, HTTP, SMTP, NTP, Modbus TCP Client / Server
USB	USB 1.1. for configuration and memory download
CAN	9-pole sub-D connector, protocols: CAN, RAW; Baudrate: 50 K 1 MBaud
Module bus	
Physical equipment	3-pole Phoenix plugs; internal bus for connecting additional modules
Baud rate / length	1 MBaud (adjustable) / up to 10 m (1 MBaud)
General technical information	
ProfiMessage dimensions	200 x 73 x 118 mm
ProfiMessage weight	1 kg
ProfiMessage mounting	Rail mounting DIN EN 50023 or screw fixing
ProfiMessage signal connections	Deatchable screw terminals, 33 terminals (2-rows), lead protection, connector cable, max. 2,5 mm ²
ProfiLab dimensions	226 x 145 x 180 mm
ProfiLab weight	1 kg
ProfiLab signal connections	up to 64 4 mm laboratory connectors, gold plated
Temperature range	-20 60 °C
Power supply	12-36 VDC / 12-28 VAC eff. / \pm 10%, at AMDT/ADFT min. 18 VAC/DC power input for master device: $<$ 10 Watt

ProfiSignal – Technical specifications

	ProfiSignal version				
Modules and functions	Go	Basic	Klicks	Viewer	
DataService / Configurator					
Data recording (database)	Χ	X	Х		
Message device configuration	X	X	X		
Interface management	X	X	X		
User management and password protection	Χ	X	X		
Scheduler – programmable data transfer	Χ	Х	Х		
Calculation, integrator channels, monitoring channels	Χ	X	Х		
Diagrams (online and offline)					
y(t) diagram	Х	Х	Х	Χ	
Logic diagram for signal analysis	Х	X	Х	X	
y(x) diagram	Χ	Х	Χ	X	
y(x) color diagram	X	X	X	X	
Measurement data export – ASCII and CSV	Χ	X	Х	X	
Diagram as EMF export	Χ	Х	Х	Х	
Graphical elements					
Analog display		X	X		
Digital display		X	X		
LEDs		X	X		
Block display		X	X		
Background images and animated .gif files		X	X		
Operating and control elements		X	X		
Buttons		X	X		
Switches		X	X		
Text input		X	X		
Radio buttons		X	X		
Dropdown boxes		X	X		
Slide controls		X	X		
Manual controls		X	X		
Programming					
Test parameter management			X		
Report programming			X		
Process control and automation functions			X		
Timer and event management			X		
Table management			X		
Adapter channels			X		
Application variables			X		
Application tables (2D and 3D)			Х		
Other functions					
Data recorders with trigger functions	Х	X	X		
Screen print out function	X	X	X		
Set point curves		X	X		
Date and time display		X	X		
Offline calculation channels	Χ	X	X		
Global alarm tables		X	X		
Vibro option					
FFT and cascade diagrams		Х	X	X	
Orbit diagram		X	X	X	
AlarmManagement option		X	^		
Configurable alarm table		V	X	V	
Fault diagnostics		X	X	X	
radic diagnostics		A			









Phone +49 (0) 2204 97685-0 Fax +49 (0) 2204 97685-85 info@delphin.de · www.delphin.com

